Impact of COVID-19 on Outcomes With Teclistamab in the Phase 1/2 MajesTEC-1 Study in Patients With Relapsed/Refractory Multiple Myeloma

Saad Zafar Usmani¹, Nizar J Bahlis², Luciano J Costa³, María-Victoria Mateos⁴, Ajay K Nooka⁵, Aurore Perrot⁶, Pragya Thaman⁷, Keqin Qi⁸, Clarissa Uhlar⁹, Katherine Chastain¹⁰, Margaret Doyle¹¹, Niels WCJ van de Donk¹²

¹Memorial Sloan Kettering Cancer Center, New York, NY, USA; ²Arnie Charbonneau Cancer Institute, University of Calgary, Calgary, AB, Canada; ³University of Alabama at Birmingham, Birmingham, AL, USA; ⁴University Hospital of Salamanca/IBSAL/CIC/CIBERONC, Salamanca, Spain; ³Winship Cancer Institute, Emory University, Atlanta, GA, USA; °Centre Hospitalier Universitaire de Toulouse, Institut Universitaire du Cancer de Toulouse, Oncopole, Toulouse, France; 'Janssen Research & Development, Bridgewater, NJ, USA; ³Janssen Research & Development, Spring House, PA, USA; 'Janssen Research & Development, Raritan, NJ, USA; ¹Janssen Sciences Ireland, Dublin, Ireland; ¹²Amsterdam University Medical Center, Vrije Universiteit Amsterdam, Amsterdam, Netherlands

Key Takeaway



Median PFS, OS, and DOR in MajesTEC-1 were prolonged when censored for COVID-19 deaths. Appropriate infection prevention, monitoring, and management are of critical importance in optimizing outcomes for patients with RRMM treated with teclistamab

Conclusions



The COVID-19 pandemic placed healthcare systems globally under unprecedented pressure, creating a unique set of circumstances for all healthcare professionals and patients involved in clinical studies at the time



Published consensus guidelines and expert recommendations should be used to guide infection management with BCMA bispecific antibodies such as teclistamab, with vaccination and Ig replacement playing key roles in mitigating infection risk¹⁸⁻²¹



More than 10,000 patients worldwide have been treated with teclistamab since the first patient was dosed in clinical trials. The rates of infection, including COVID-19, and efficacy outcomes seen in MajesTEC-1 should be viewed in the context of the timing of the study, with future studies likely to provide a more representative clinical picture for teclistamab²²



Please scan QR code



https://www.congresshub.com/Oncology/IMS2024/Teclistamab/Usmani
The QR code is intended to provide scientific information for individual reference
and the information should not be altered or reproduced in any way.

Acknowledgments

his study was funded by Janssen Research & Development, LLC. Medical writing support was provided mily Bell, BSc, of Eloquent Scientific Solutions, and funded by Janssen Global Services, LLC.

Disclosures

DISCIOSUITES

SZU has served in a consulting/advisory role for AbbVie, Amgen, BMS/Celgene, Celgene, Genentech,
Genentech/Roche, Glead Sciences, GSK, Janssen Oncology, K36 Therapeutics, Karyopharm
Therapeutics, and Takeda, and has received research funding from AbbVie, Amgen, Array Bio-Pharma,

Introduction

- The COVID-19 pandemic had a disproportionate effect on patients with multiple myeloma (MM)
 - Higher infection risk, higher excess mortality rate, and decreased survival¹
- COVID-19 mortality rates of up to 57% among patients with MM in 2020,²⁻⁴ with worse outcomes in hematologic cancers vs other tumor types⁵
- The onset of the pandemic immediately placed hospitals and healthcare systems under immense pressure,^{6,7} with:
 - No approved COVID-19 treatments or vaccines
 - No unified approach to managing MM in the COVID-19 setting
- This created an extraordinary set of circumstances for all clinical studies ongoing at the time, including the MajesTEC-1 study of teclistamab in relapsed/refractory MM (RRMM)
- Teclistamab is the first approved B-cell maturation antigen (BCMA) × CD3 bispecific antibody with weight-based dosing for the treatment of triple-class exposed RRMM^{8.9}
- MajesTEC-1 recruitment ran concurrently with the pandemic, beginning March 2020 and overlapping with peak infection and death rates worldwide based on World Health Organization data¹⁰
- There was little knowledge of, and no published consensus guidelines on, infection prophylaxis and management with BCMA bispecific antibodies at that time
- Implementation of preventive strategies varied widely across institutional protocols
- Access to routine healthcare was severely disrupted during the pandemic, especially for patients with MM for whom active treatment was critical for disease control^{4,11,12}


 Continuing active treatment was particularly important for the heavily pretreated, highly
- refractory MajesTEC-1 population, who had poor outcomes with standard treatments¹³

 To evaluate the potential impact of COVID-19 on outcomes with teclistamab, we undertook a post hoc analysis of MajesTEC-1 in patients receiving the recommended phase 2 dose
- To evaluate the potential impact of COVID-19 on outcomes with teclistamab, we undertook a post hoc analysis of MajesTEC-1 in patients receiving the recommended phase 2 dose (RP2D)

Methods

- Full details of MajesTEC-1 (NCT03145181/NCT04557098) have been published previously¹⁴
- Per protocol, relevant precautions to mitigate infection risk were taken and evolved over time as appropriate. Infections were managed per institutional guidelines (eg, use of immunoglobulin [Ig] replacement) and/or teclistamab interruption.¹⁵ Vaccination (including booster doses) was recommended when available¹⁵
- Patients with grade 5 COVID-19 infection were censored at the time of last disease evaluation for analyses of progression-free survival (PFS) and duration of response (DOR) and at time of death for overall survival (OS; Figure 1)

FIGURE 1: Post hoc analysis of impact of COVID-19 on outcomes in MajesTEC-1



ta cut-off: January 4, 2023 (median follow-up 22.8 months). N=165 (RP2D cohort). PD, disease progression.

 Outcomes were analyzed overall by number of prior lines of therapy (≤3 or >3) and in the phase 2 efficacy population subgroup (110 patients enrolled on or before March 18, 2021)

Results

Baseline characteristics

- The MajesTEC-1 population of 165 patients had a median age of 64 years (range, 33–84) and had previously received a median of 5 prior lines of therapy (range, 2–14)¹⁴
 - 77.6% of patients were triple-class refractory and 30.3% were penta-drug refractory (≥2 immunomodulatory drugs, ≥2 proteasome inhibitors, and ≥1 anti-CD38 antibody) at study entry¹⁴

COVID-19 incidence, management, and vaccination

- COVID-19 infections of any grade occurred in 29.1% of patients (Table 1)
- 7.9% of patients were vaccinated prior to starting teclistamab; 60.0% received ≥1 COVID-19 vaccination on-study (**Table 1**)
 - Depending on country, the first COVID-19 vaccines were not approved until the end of 2020 through early 2021,¹⁶ at least 9 months into MajesTEC-1 enrollment
- Patients who had never been vaccinated tended to die of COVID-19 earlier during teclistamab treatment than those who had received ≥1 vaccine dose (between 0.7–5.9 vs 2.4–25.9 months, respectively, after starting teclistamab), reflecting the timing of global vaccine rollout

TABLE 1: COVID-19 infections in MajesTEC-1

Patients, n (%)	N=165
Incidence and severity	
Any Grade	48 (29.1)
Grade 3/4	35 (21.2)
Death	18 (10.9)
Management	•
Supportive therapies	40 (24.2)
Glucocorticoids	26 (15.8)
Tocilizumab	8 (4.8)
Anti-infectives	38 (23.0)
Monoclonal antibodies	17 (10.3)
Hyperimmune plasma COVID-19	9 (5.5)
Other	31 (18.8)
Teclistamab interruption	29 (17.6)
COVID-19 vaccination (≥1 dose)	
Prior to starting teclistamab ^a	13 (7.9)
On-study ^b	99 (60.0)

a including 1/18 patients who died of COVID-19 (received 2 vaccine doses before starting teclistamab). Including 13/18 patients who died of COVID-19 (1 dose, n=3; 2 doses, n=4; 3 doses, n=3; 4 doses, n=3 [the patient vaccinated prior to starting teclistamab received their third dose on-study]).

Impact of COVID-19 on outcomes with teclistamab When censored for COVID-19 deaths, median PFS, OS, and DOR were prolonged

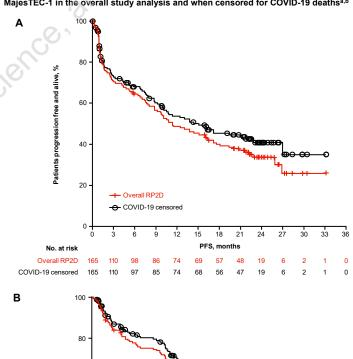
- compared with the overall MajesTEC-1 analysis (Table 2 and Figure 2)
- Median PFS was 15.1 months when censored for COVID-19 deaths, compared with 11.3 months in the overall analysis

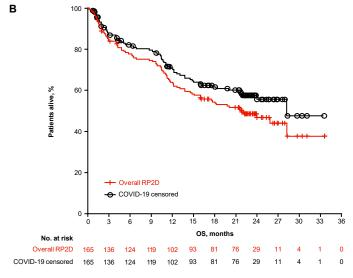
TABLE 2: Median PFS, OS, and DOR with teclistamab in MajesTEC-1 in the overall study analysis and when censored for COVID-19 deaths

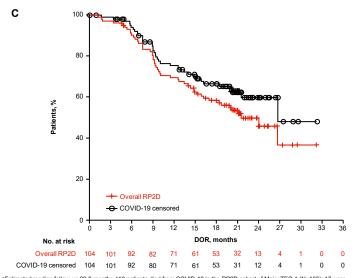
Outcome	(uncensored) ^a	Censored for COVID-19 deaths ^a	
Median PFS, months (95% CI)			
All patients (N=165) ^b	11.3 (8.8–16.4)	15.1 (9.9–22.8)	
≤3 prior lines of therapy (n=43)	18.1 (13.8–26.9)	26.9 (13.8-NE)	
>3 prior lines of therapy (n=122)	9.7 (6.4–13.1)	10.8 (7.1–21.0)	
Phase 2 efficacy population (n=110)	10.8 (7.4–16.4)	13.8 (8.8–NE)	
Median OS, months (95% CI)			
All patients (N=165)b	21.9 (15.1-NE)	28.3 (21.9-NE)	
≤3 prior lines of therapy (n=43)	25.9 (18.3-NE)	NE (21.7-NE)	
>3 prior lines of therapy (n=122)	17.7 (12.2-NE)	28.3 (16.0-NE)	
Phase 2 efficacy population (n=110)	21.7 (12.7-NE)	NE (21.7-NE)	
Median DOR, months (95% CI)			
All patients (N=104)b	21.6 (16.2-NE)	26.7 (21.6-NE)	
≤3 prior lines of therapy (n=32)	21.1 (14.0-NE)	26.7 (15.9-NE)	
>3 prior lines of therapy (n=72)	NE (14.9-NE)	NE (20.1–NE)	
Phase 2 efficacy population (n=68)	21.6 (14.9-NE)	NE (21.6-NE)	

asstimated median follow-up 22.8 months. *18 patients died from COVID-19 in the RP2D cohort of MajesTEC-1 (N=165); 17 were censored in the PFS analysis, 13 in the DOR analysis, and 18 in the OS analysis. CI, confidence interval; NE, not estimable.

FIGURE 2: (A) PFS, (B) OS, and (C) DOR with teclistamab in the RP2D cohort of MajesTEC-1 in the overall study analysis and when censored for COVID-19 deaths a,b







*Estimated median follow-up 22.8 months. *18 patients died from COVID-19 in the RP2D cohort of MajesTEC-1 (N=165); 17 were censored in the PFS analysis, 13 in the DOR analysis, and 18 in the OS analysis.

- The same trends toward prolonged survival and DOR were observed when evaluated by number of lines of prior therapy and in the phase 2 efficacy population (Table 2)
- This included the subgroup who had received ≤3 prior lines of therapy; these patients
 were earlier in their treatment journey and may likely have had more favorable baseline
 immune fitness, which is important in achieving a response to teclistamab¹⁷

References

1. Marinez 4.ope 2, et al. Blood Canner J 2021.111-188. 2 Hulbrantz M, et al. Blood Canner Discov 2020.1124-43. 3. Wang B, et al. J. Hernetol Oncol 2020.113-44. 4. Chair A, et al. Blood 2020.213-83.033-40. 5. Curigliano G, et al. Ann Oncol 2020.113-80.55. 6. Lipoli, et al. Ann Transl Med 2020.84.97. T. Hunging 4. et al. Pental of Translation Cell Prize 2020.42-00.6. 8. TECVAPI, Ledistambacy, Dynamorphic Information Into Instham, PA. Janssen Biologica SV. 2022. 10. Marine L et al. Coronavirus pandemic (COVID-19). Accessed March 1, 2024. Available at https://cunworldindata.org/coronavirus. 11. Al-Kurisahy HH, et al. Immun Informa Dis 2022; 1-091.112. Public 2022; 1-091.112-102.113. Biol 2022; 1-091.112-102. Biol