Clinical Outcomes of Teclistamab Among MajesTEC-1 Eligible and Ineligible Population in the Real-World Setting for the Treatment of Relapsed/Refractory Multiple Myeloma

Carlyn Rose Tan, MD¹; Andriy Derkach, PhD²; David Nemirovsky, MS²; Kylee Maclachlan, MD, PhD¹; Malin Hultcrantz, MD, PhD¹; Hani Hassoun, MD¹; Sham Mailankody, MBBS¹; Urvi Shah, MD¹; Sridevi Rajeeve, MD¹; Hamza Hashmi, MD¹; Gunjan L. Shah, MD³; Michael Scordo, MD³; David J. Chung, MD, PhD³; Heather J. Landau, MD³; Sergio A. Giralt, MD³; Alexander Lesokhin, MD¹; Neha Korde, MD¹; Dee Lin, PharmD, MS⁴; Bingcao Wu, PhD⁴; Jessica Fowler, PhD⁴; Mariana Fernandez, MD⁵; Nina Kim, PharmD, MS⁴; Margaret Doyle, MSc⁶; Laura Hester, PhD⁷; Jennifer S. Orozco, PharmD, BCOP⁴; Saad Z. Usmani, MD¹

¹Myeloma Service, Department of Medicine, Memorial Sloan Kettering Cancer Center, New York, NY, USA; ²Department of Biostatistics and Epidemiology, Memorial Sloan Kettering Cancer Center, New York, NY, USA; 3Adult Bone Marrow Transplant Service, Department of Medicine, Memorial Sloan Kettering Cancer Center, New York, NY, USA; ⁴Janssen Scientific Affairs, LLC, Horsham, PA, USA; ⁵Janssen-Cilag S.A., Madrid, Spain; ⁶Janssen Sciences Ireland, Dublin, Ireland; ⁷Janssen Research & Development, LLC, Raritan, NJ, USA

Conclusions



In this real-world study, teclistamab continues to demonstrate high ORR and deep and durable responses comparable to the MajesTEC-1 trial, despite a high proportion of patients who would have been excluded in the MajesTEC-1 trial



Real-world patients with similar characteristics to the MajesTEC-1 trial population demonstrated an impressive ORR of 86%, and strong DOR, PFS and OS results (all medians have not been reached at 12-month follow-up)



In patients who would not have met MajesTEC-1 eligibility criteria, including those with prior BCMA-directed therapy, despite significant disease burden and high-risk features, the clinical outcomes still appear to be comparable with the MajesTEC-1 trial



Rates of CRS and ICANS in our real-world population were comparable to the incidences reported in MajesTEC-1, with all CRS and the vast majority of ICANS being low grade. The rates appear similar based on MajesTEC-1 eligibility criteria. The rate of infection was also comparable to MajesTEC-1, with numerically higher rates observed in MajesTEC-1-eligible patients

Introduction

- Teclistamab is the first B-cell maturation antigen (BCMA) and CD3 bispecific antibody approved for triple class-exposed relapsed/refractory multiple myeloma (RRMM)
- Results from the MajesTEC-1 study indicated an overall response rate (ORR) of 63%, a median progression-free survival (PFS) of 11.4 months, and a median duration of response (mDoR) of 24.0 months at a median follow-up of 30.4 months¹
- Existing evidence showed that the majority of the real-world patients in the US treated with teclistamab would not have met MajesTEC-1 eligibility criteria^{2,3}
- Herein, we examined the real-world clinical outcomes of patients with RRMM treated with teclistamab, stratified by MajesTEC-1 eligibility criteria

Methods

- This was a retrospective study of patients with RRMM treated with teclistamab at Memorial Sloan Kettering Cancer Center from November 29, 2022, to July 5, 2024
- Data were collected until July 31, 2024
- MajesTEC-1 eligibility was determined based on clinical trial eligibility criteria. Key criteria include: Eastern Cooperative Oncology Group performance status of 0 or 1; no prior BCMA-targeted therapy; no prior T-cell redirecting therapy; absolute neutrophil count ≥1.0 x 10 9 /L; hemoglobin ≥8 g/dL; and platelets ≥75 x 10 9 /L
- Responses were evaluated according to the International Myeloma Working Group Uniform Response Criteria⁴
- Patient characteristics were summarized by frequency (percentage) for categorical variables or median (interquartile range [IQR]) for continuous variables
- PFS, duration of response (DOR), and overall survival (OS) were evaluated using the Kaplan-Meier method
- All statistical analyses were performed using R

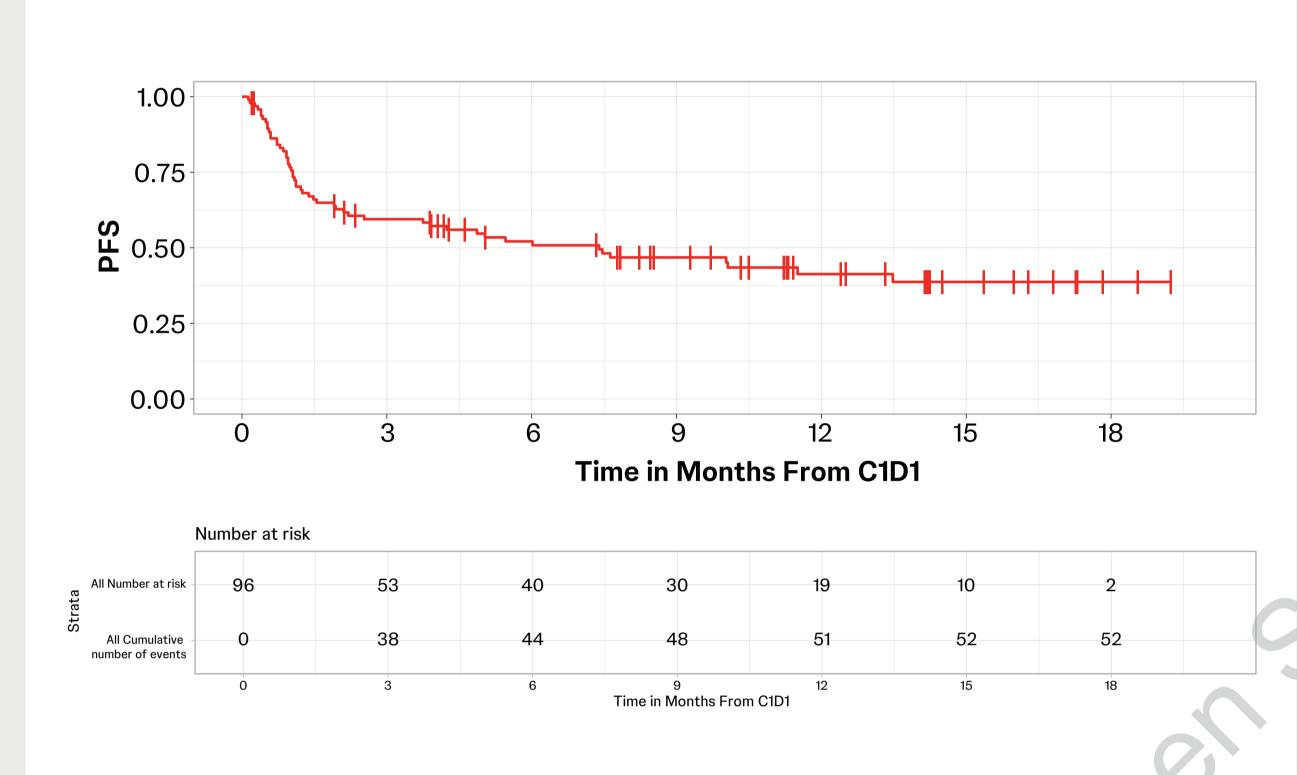
Results

There were 96 patients with RRMM who received ≥1 dose of teclistamab who were included in this analysis

bispecific antibodies (**Table 1**)

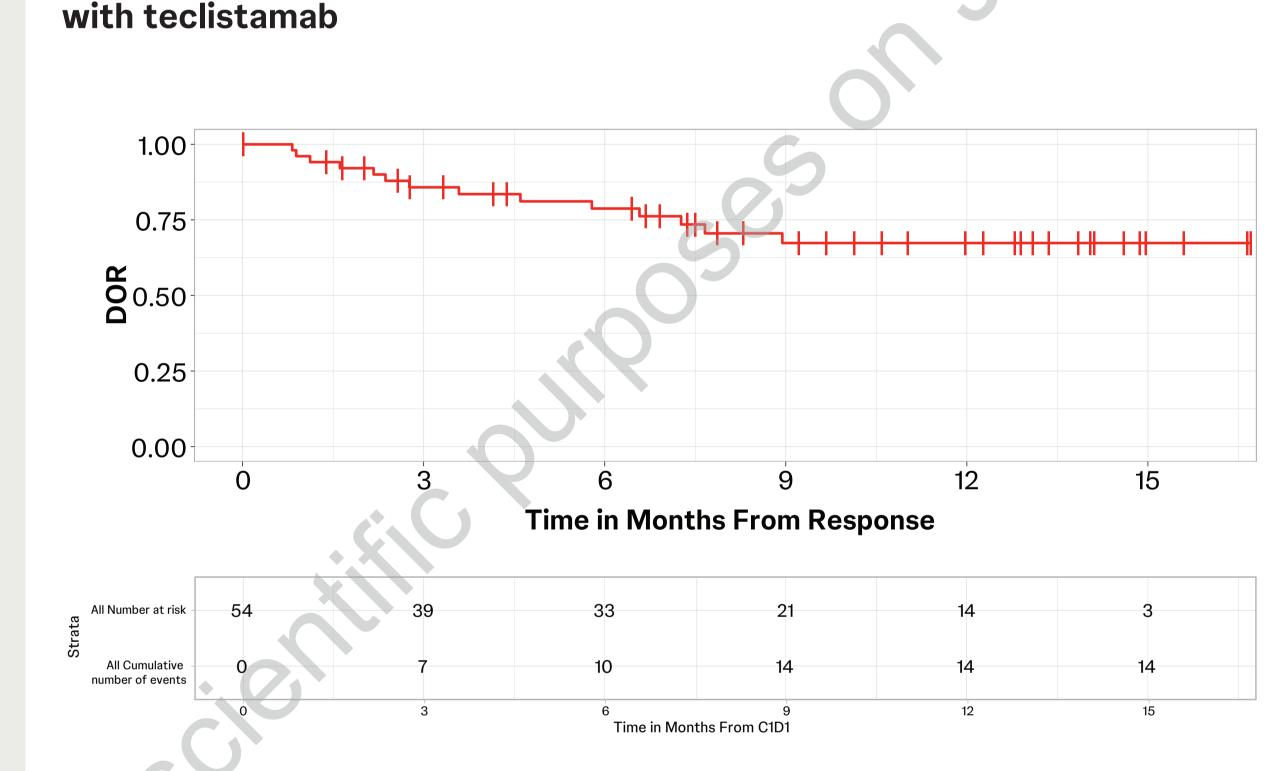
- **Overall Population** Known high-risk cytogenetic abnormalities were noted in 72% of patients
- before initiation of treatment with teclistamab The median time from diagnosis to start of treatment with teclistamab was
- 6.2 years (range, 0.7-29.2 years) Thirty-seven patients (39%) had prior BCMA-directed therapy, including antibody drug conjugate, chimeric antigen receptor T-cell therapy, and other
- The ORR was 61% for 88 response-evaluable patients, including 48% with responses that were a very good partial response (VGPR) or better
- The ORR for patients with prior BCMA-directed therapy was 44% The median time to first response was 1.3 months (IQR, 0.9-2.9 months)
- After a median follow-up of 12.4 months, the 6-month PFS rate was 52.1% (95% CI, 42.8%-63.5%); the 12-month PFS rate was 41.3% (95% CI, 31.6%-53.9%)
- The median PFS was 7.4 months (95% CI, 3.75-not reached)
- The 6-month DOR rate was 78.8% (95% CI, 67.8%-91.5%); the mDoR was not reached
- The 6-month OS rate was 66.6% (95% CI, 57.4%-77.2%); the 12-month OS rate was 61.6% (95% CI, 51.9%-73.2%). The median OS was not reached

FIGURE 1. PFS in overall patients receiving real-world treatment with teclistamab



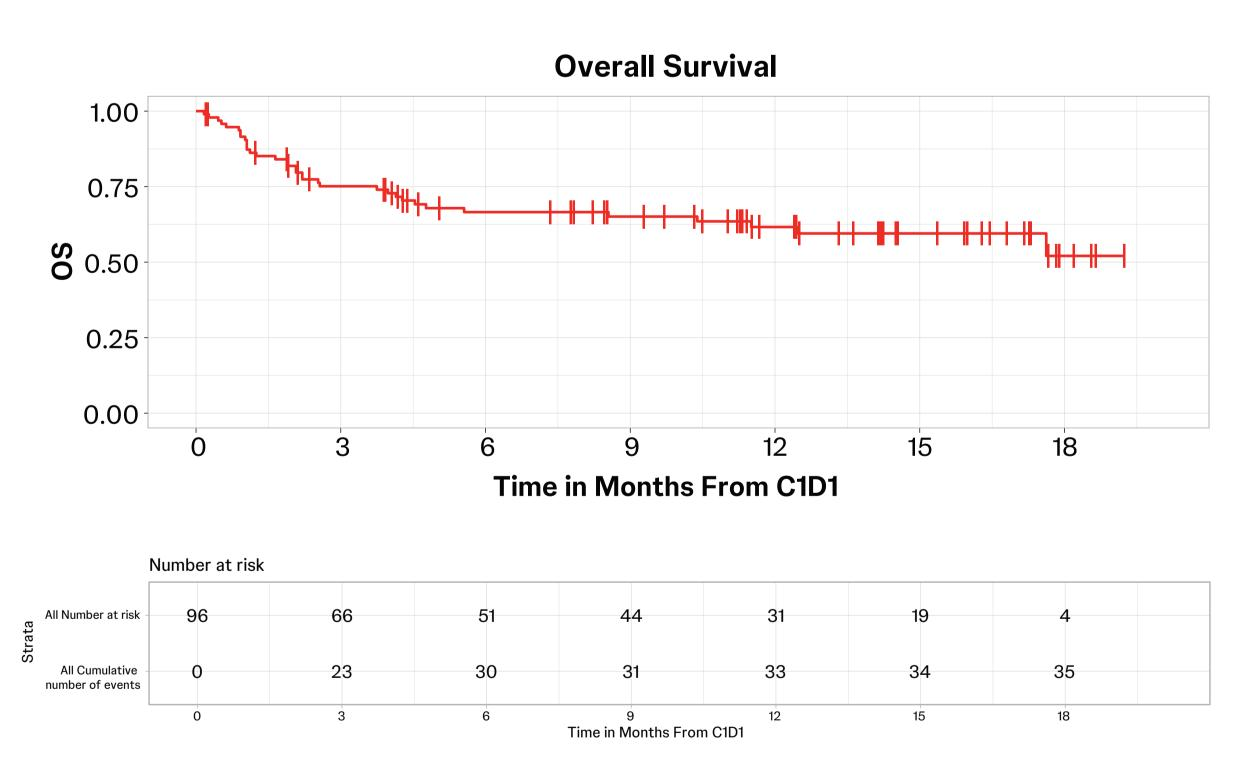
C1D1, cycle 1 day 1; PFS, progression-free survival.

FIGURE 2. DOR in overall patients receiving real-world treatment



DOR, duration of response

FIGURE 3. OS in overall patients receiving real-world treatment with teclistamab



C1D1, cycle 1 day 1; OS, overall survival.

MajesTEC-1 Eligible and Ineligible Cohorts

- Within our real-world cohort, 22 patients (23%) met eligibility criteria for MajesTEC-1; 74 (77%) did not (Baseline characteristics, **Table 1**)
- Among the 74 ineligible patients, the most common reasons for ineligibility were cytopenias (69%), prior BCMA-directed therapy (50%), creatinine clearance
- The MajesTEC-1 ineligible cohort had more patients with high-risk cytogenetic abnormalities (81% vs 45%) and more prior lines of therapy (median 6 [4-9] vs 4 [4-5]) compared with the eligible cohort

<40 mL/min (28%), and prior non–BCMA T-cell redirecting therapy (16%)

TABLE 1. Patient characteristics based on MajesTEC-1 eligibility				
Characteristics	Overall Patient Population (N = 96)	MajesTEC-1 Eligible Subgroup (n = 22)	MajesTEC-1 Ineligible Subgroup (n = 74)	
Median age, years (IQR)	71 (63-78)	70 (64-78)	71 (64-77)	
Male, %	48	36	51	
Race, n (%)				
White	68 (71)	17 (77)	51 (69)	
Black	20 (21)	5 (23)	15 (20)	
Other	8 (8)	0	8 (11)	
ISS stage				
	27/69 (39)	10/16 (63)	17/53 (32)	
II	21/69 (30)	5/16 (31)	16/53 (30)	
III	21/69 (30)	1/16 (6)	20/53 (38)	
Missing	27	6	21	
HRCA,ª n/N (%)	65/90 (72)	10/22 (45)	55/68 (81)	
Extramedullary disease, ^b n/N (%)	35/86 (41)	5/18 (28)	30/68 (44)	
Median # prior LOT, n (IQR)	6 (4-8)	4 (4-5)	6 (4-9)	
Triple-class refractory,° n (%)	78 (81)	18 (82)	60 (81)	
Penta-drug refractory,dn (%)	31 (32)	6 (27)	25 (34)	
Prior BCMA exposure, n/N (%)	37/96 (39)	0	37/74 (50)	
ADC alone	13/37 (35)	N/A	13/37 (35)	
BCMA-bispecific antibody alone	1/37 (3)	N/A	1/37 (3)	
CAR T-cell therapy alone	14/37 (38)	N/A	14/37 (38)	
ADC + CAR T-cell therapy	7/37 (19)	N/A	7/37 (19)	
ADC + CAR T-cell therapy + a bispecific antibody	2/37 (5)	N/A	2/37 (5)	

adel(17p), t(4:14), t(14;16), t(14;20), and/or gain or amp 1q. blncluded soft-tissue plasmacytomas not associated with bone and extraosseous soft tissue °≥1 PI, ≥1 IMiD, ≥1 anti-CD38 mAb. ^d≥2 Pls, ≥2 IMiDs, ≥1 anti-CD38 mAb.

ADC, antibody drug conjugate; BCMA, B-cell maturation antigen; CAR, chimeric antigen receptor; HRCA, highrisk cytogenetic abnormality; IMiD, immunomodulatory drug; IQR, interquartile range; ISS, International Staging System; LOT, line of therapy; mAb, monoclonal antibody; N/A, not applicable; PI, proteasome inhibitor.

- After a median follow-up of 12.4 months for the overall population, the ORR was 86% and 54% in the 21 and 67 evaluable patients in the eligible and ineligible cohorts, respectively. The 12-month DOR was 78% and 61% in both cohorts, respectively (Table 2)
- Unadjusted 12-month PFS rates were 64.2% (95% CI, 45.6%-90.3%) and 33.7% (95% CI, 23.5%-48.5%), and the unadjusted 12-month OS rates were 81.3% (95% CI, 66.4%-99.7%) and 55.5% (95% CI, 44.3%-69.5%) in the eligible and ineligible cohorts, respectively (Table 2)
- At the analysis cut-off time point, 68% of the eligible patients and 32% of the ineligible patients were able to transition to less frequent dosing schedules (eg, every 2 weeks) based on reaching at least a partial response (PR) and/or for management of adverse events

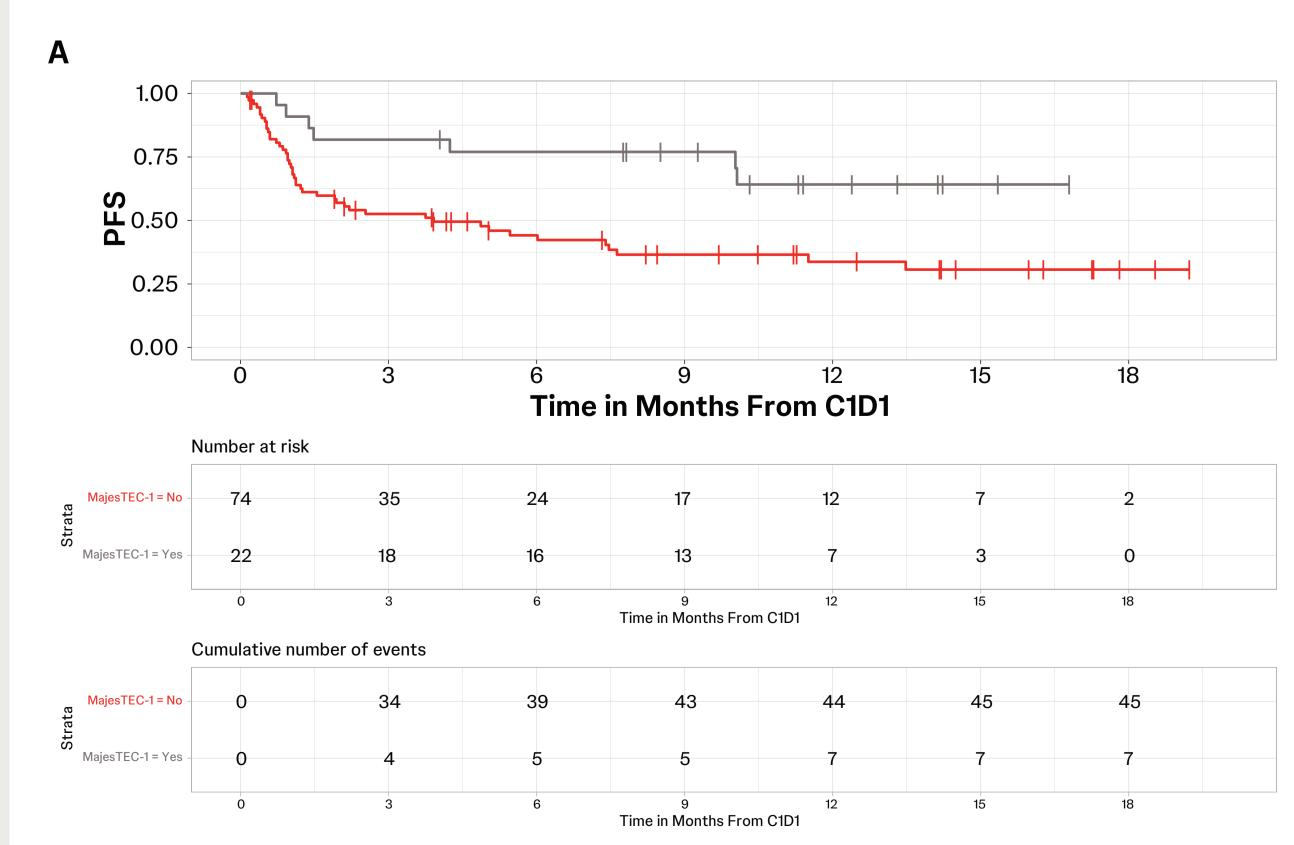
TABLE 2. Effectiveness and safety in real-world patients treated with teclistimab for RRMM

Outcomes	Overall Patient Population (N = 96)	MajesTEC-1 Eligible Subgroup (n = 22)	MajesTEC-1 Ineligible Subgroup (n = 74)
Median follow-up post-index, months (95% CI)	12 (11-15)	12 (10-15)	14 (11-16)
ORR, n/N (%)	54/88 (61)	18/21 (86)	36/67 (54)
12-month DOR, % (95% CI)	67.3 (54.3-83.5)	78 (58-100)	61 (45-83)
12-month PFS, % (95% CI)	41.3 (31.6-53.9)	64.2 (45.6-90.3)	33.7 (23.5-48.5)
12-month OS, % (95% CI)	61.6 (51.9-73.2)	81.3 (66.4-99.7)	55.5 (44.3-69.5)
Patients with any CRS, n (%)	52 (54)	14 (64)	38 (51)
Patients with recurrent CRS, n (%)	6 (7)	2 (9)	4 (6)
Patients with any ICANS, n (%)	12 (13)	1 (5)	11 (15)
Patients with any infection, n (%)	66 (69)	19 (86)	47 (64)
Patients with grade ≥3 infection, n (%)	37 (39)	10 (45)	27 (36)

CI, confidence interval; CRS, cytokine release syndrome; DOR, duration of response; ICANS, immune effector cellassociated neurotoxicity syndrome; ORR, overall response rate; OS, overall survival; PFS, progression-free survival.

- Cytokine release syndrome (CRS) events were observed in 52 (54%) of patients overall and limited to grades 1 and 2 for all events in both the MajesTEC-1 eligible and ineligible cohorts (**Table 2**)
- Immune effector cell-associated neurotoxicity syndrome (ICANS) events were predominantly grades 1 and 2, except for one grade 4 event in the ineligible group. The patient with grade 4 ICANS received levetiracetam, tocilizumab, and methylprednisolone and the symptoms resolved. The patient received teclistamab later without the recurrence of ICANS (Table 2)

Figure 4. PFS (A) and OS (B) in patients receiving real-world treatment with teclistamab, stratified by MajesTEC-1 eligibility criteria



0.75 **S** 0.50 0.25 0.00 18 **Time in Months From C1D1** Cumulative number of events Time in Months From C1D1

C1D1, cycle 1 day 1; PFS, progression-free survival; OS, overall survival.



information for individual reference, and the information should not be altered or reproduced in any way.

The QR code is intended to provide scientific

Acknowledgments We would like to thank all the patients, their care givers, and the clinical team who contributed data for this research. We would like to acknowledge the hard

work of Tala Shekarkhand for collecting and organizing the data.

Contact Information Carlyn R. Tan, MD TanC4@mskcc.org

Disclosures Supported by Janssen Scientific Affairs, LLC, a Johnson & Johnson company References

1. Garfall AL, et al. Presented at ASCO Annual Meeting; May 31-June 4, 2024. Poster presentation 7540. 2. Tan CR, et al. Presented at ASH Annual Meeting; December 9-12, 2023. Presentation 3347. 3. Dima D, et al. Transplant Cell Ther. 2024; 30(3):308.e1-308.e13. 4. Kumar S, et al. Lancet Oncol. 2016;17(8):e328-e346.

Multiple Myeloma