

Preventing Infusion-related Reactions with Intravenous Amivantamab: Updated Results From SKIPPirr, a Phase 2 Study

<u>Luis Paz-Ares</u>¹, Alexander I Spira², Ji-Youn Han³, Jin-Yuan Shih⁴, Céline Mascaux⁵, Upal Basu Roy⁶, Jon Zugazagoitia¹, Yu Jung Kim⁷, Chao-Hua Chiu⁸, Sang-We Kim⁹, Ernest Nadal¹⁰, Ignacio Gil-Bazo¹¹, Parthiv Mahadevia¹², Bailey G Anderson¹², Karen Xia¹³, George Wang¹³, Joshua M Bauml¹³, Marc Chioda¹², Jairo Simoes¹², Gilberto Lopes¹⁴

¹Hospital Universitario 12 de Octubre, Madrid, Spain; ²Virginia Cancer Specialists, Fairfax, VA, USA; ³National Cancer Center, Goyang, Republic of Korea; ⁴National Taiwan University Hospital, National Taiwan University, Taipei, Taiwan; ⁵University Hospital of Strasbourg, Nouvel Hopital Civil, Strasbourg, France; ⁶LUNGevity Foundation, New York, NY, USA; ⁷Seoul National University Bundang Hospital, Seoul National University College of Medicine, Seongnam, Republic of Korea; ⁸Taipei Medical University Hospital, Taipei Medical University, Taipei, Taiwan; ⁹Asan Medical Centre, University of Ulsan College of Medicine, Seoul, Republic of Korea; ¹⁰Catalan Institute of Oncology, L'Hospitalet, Barcelona, Spain; ¹¹Instituto Valenciano de Oncología, Valencia, Spain; ¹²Janssen Research & Development, Raritan, NJ, USA; ¹³Janssen Research & Development, Spring House, PA, USA; ¹⁴Sylvester Comprehensive Cancer Center, University of Miami, FL, USA

https://www.congresshub.com/Oncology/ ESMO2024/Amivantamab/Paz-Ares

The QR code is intended to provide scientific information for individual reference, and the information should not be altered or reproduced in any way.





Background

- Amivantamab is an EGFR-MET bispecific antibody with immune cell-directing activity^{1–4}
- IV amivantamab is now FDA-approved in combination with lazertinib for the first-line treatment of NSCLC with common *EGFR* mutations, is EMA-approved with chemotherapy for second-line treatment of disease with common *EGFR* mutations after progression on osimertinib, and is FDA- and EMA-approved with chemotherapy for first-line treatment of NSCLC with *EGFR* exon 20 insertion mutations^{4,5}
- Like many other IV therapies, IV amivantamab is associated with an increased rate of IRRs⁶
 - Approaches to manage IV amivantamab IRRs in other clinical trials included a split first dose over 2 days and premedication with antihistamines, antipyretics, and glucocorticoids
- In the phase 2 SKIPPirr (ClinicalTrials.gov Identifier: NCT05663866) study, additional prophylactic strategies to reduce the incidence and severity of IRRs with IV amivantamab were evaluated⁷

Here we present secondary endpoints and additional safety data from SKIPPirr

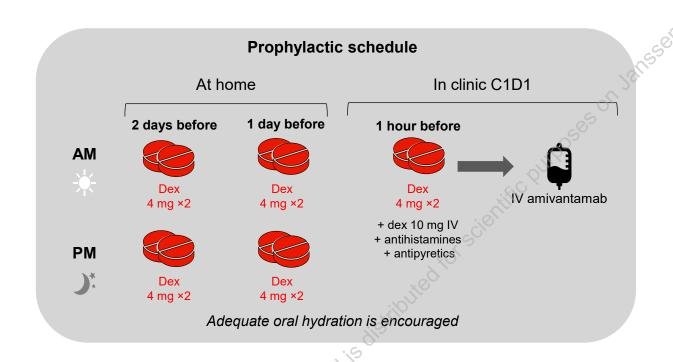


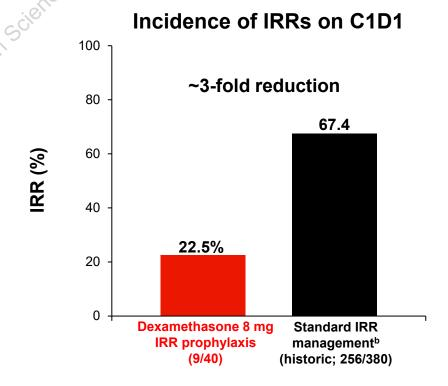
¹L, first-line; 2L, second-line; BID, twice daily; EGFR, epidermal growth factor; Ex20ins, exon 20 insertions; IRR, infusion-related reaction; IV, intravenous; NSCLC, non-small cell lung cancer.



Background: Primary results from SKIPPirr

• Prophylaxis with oral dexamethasone 8 mg BID for 2 days before infusion and another dose 1 hour before infusion (5 total doses) led to a ~3-fold reduction in IRRs from IV amivantamab (**Figure 1**)¹









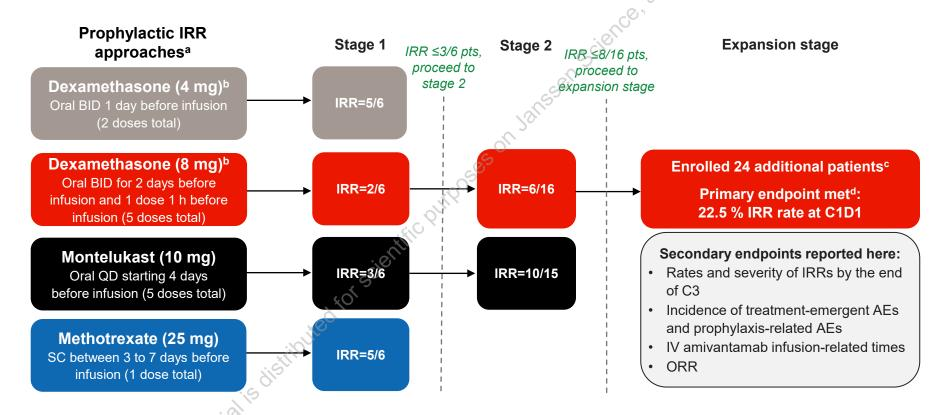
- SKIPPirr is a phase 2 study that evaluated prophylactic strategies to reduce the incidence and severity of IRRs with IV amivantamab
- The study enrolled patients with *EGFR* Ex19del or L858R-mutated advanced or metastatic NSCLC whose disease progressed on prior osimertinib and platinum-based chemotherapy
- All patients received IV amivantamab 1050 mg (1400 mg if ≥80 kg) once weekly for 4 weeks and then every 2 weeks thereafter, and oral lazertinib 240 mg QD
- All patients also received standard IRR management with antihistamines, antipyretics, and IV dexamethasone 10 mg
- A Simon's 2-stage design with an expansion stage was used to evaluate 4 independent prophylactic strategies





Methods: SKIPPirr study design

• Only the dexamethasone 8 mg cohort passed stages 1 and 2 (2/6 and 6/16 pts with IRRs, respectively), enrolling an additional 24 patients (**Figure 2**)



Clinical cutoff: 24 June 2024. Patients were sequentially enrolled into prophylactic regimens, with the dexamethasone 8 mg cohort enrolling last. Patients in all cohorts also received standard premedication with antihistamines, antipyretics, and glucocorticoids. If both cohorts had positive results, only 1 cohort moved on to stage 2, as determined by the SET. 1 patient did not receive amivantamab infusion as scheduled on C1D1 per protocol and was excluded from the primary endpoint analysis. Defined as IRR events with onset within 24 hours of the Start of the C1D1 amivantamab infusion and prior to the start of the C1D2 infusion.





Results: Demographic and baseline characteristics

• Demographic and baseline characteristics were well balanced between the dexamethasone 8 mg cohort and the overall population (**Table 1**)

Characteristics	Dexamethasone 8 mg (n=41)	All Cohorts (N=68)				
Median age (range), years	62 (32–82)	63.5 (32–82)				
Female, n (%)	26 (63)	44 (65)				
Race, n (%)						
Asian	24 (59)	42 (62)				
White	10 (24)	18 (26)				
Black or African American	1 (2)	1 (1)				
Not reported	6 (15)	7 (10)				
ECOG PS score of 1, n (%)	32 (78)	51 (75)				
Brain metastases, n (%)	15 (37)	30 (44)				
EGFR mutation type, n (%)						
Exon 19 deletion	29 (71)	45 (66)				
Exon 21 L858R	12 (29)	23 (34)				
Median prior lines of therapy (range)	3 (2–9)	3 (2–9)				



Results: IRRs through the end of Cycle 3

- In the dexamethasone 8 mg cohort, 10/41 (24%) patients experienced IRRs
 - 9 patients had IRRs on C1D1 (with 1 also on C1D2); 1 patient had an IRR on C2D1
 - All IRRs up to C3 were grades 1-2, except for one grade 3 IRR on C2D1





Results: Safety

- Aside from the significantly reduced rate of IRRs, the safety profile of IV amivantamab + lazertinib was consistent with previous reports, with no new safety signals identified (**Table 2**)
- Common AEs associated with steroids (eg, fractures, Cushingoid features, and hyperglycemia) were not observed in the dexamethasone 8 mg cohort

• Prophylaxis-related AEs occurred in 3 (7%) patients receiving dexamethasone 8 mg (1 event each of gastroesophageal reflux disease, muscle atrophy, and somnolence) and were all grades 1–2

and sommolence) and were an grades 1 2					
Most common treatment-emergent	Dexamethasone 8 mg (n=41)		All cohorts (N=68)		
AEs (≥15%), n (%)	Any grade	Grade ≥3	Any grade	Grade ≥3	
Associated with EGFR inhibition					
Rash	17 (41)	0	30 (44)	4 (6)	
Paronychia	16 (39)	0	30 (44)	0	
Stomatitis	14 (34)	1 (2)	20 (29)	1 (1)	
Pruritis	5 (12)	0	14 (21)	1 (1)	
Dermatitis acneiform	7 (17)	0	12 (18)	0	
Diarrhea	7 (17)	1 (2)	12 (18)	1 (1)	
Associated with MET inhibition					
Hypoalbuminemia	17 (41)	0	24 (35)	1 (1)	
Peripheral edema	9 (22)	0	14 (21)	0	
)		

Most common treatment-emergent	Dexamethasone 8 mg (n=41)		All cohorts (N=68)		
AEs (≥15%), n (%)	Any grade	Grade ≥3	Any grade	Grade ≥3	
Other	Other				
IRR	10 (24)	1 (2)	31 (46)	2 (3)	
Nausea	10 (24)	1 (2)	22 (32)	2 (3)	
Epistaxis	9 (22)	0	13 (19)	0	
Dyspnea	8 (20)	1 (2)	11 (16)	2 (3)	
Hypoesthesia	8 (20)	0	14 (21)	0	
Headache	8 (20)	0	10 (15)	0	
Constipation	8 (20)	0	12 (18)	0	
Hypotension	8 (20)	2 (5)	9 (13)	2 (3)	
Asthenia	7 (17)	2 (5)	12 (18)	3 (4)	
Dry skin	6 (15)	0	10 (15)	1 (1)	
Pain in extremity	5 (12)	0	10 (15)	0	
Decreased appetite	4 (10)	0	11 (16)	2 (3)	
Chills	0	0	10 (15)	0	



^{1.} Hodgens A, et al. Corticosteroids. In: StatPearls. Treasure Island (FL): StatPearls Publishing; May 1, 2023.



Results: Response by investigator

• Investigator-assessed ORR among all responders and confirmed responders in the dexamethasone 8 mg cohort was similar to historic IV amivantamab data from CHRYSALIS-2 Cohort A and PALOMA-3 (**Table 3**)^{1–3}

Investigator-assessed response	SKIPPirr: dexamethasone 8 mg IRR prophylaxis (n=40)ª	CHRYSALIS-2: Cohort A ^{1,3} (n=162)	PALOMA-3: IV arm² (n=212)
ORR, % (95% CI)		1155	
All responders	33 (19–49)	33 (26–41)	33 (26–39)
Confirmed responders	28 (15–44)	28 (22–36)	27 (21–33)
Best response, n (%)b	1160		
CR	600	1 (0.6)	1 (0.5)
PR	11 (28)	45 (28)	68 (32)
SD	16 (40)	79 (49)	81 (38)
Non-CR/non-PD	2 (5)	-	_
PD	10 (25)	34 (21)	42 (20)
NE/unknown	1 (3)	3 (2)	20 (9)
CBR, % (95% CI)	73 (56–85) ^c	58 (50–66) ^c	71 (64–77) ^d

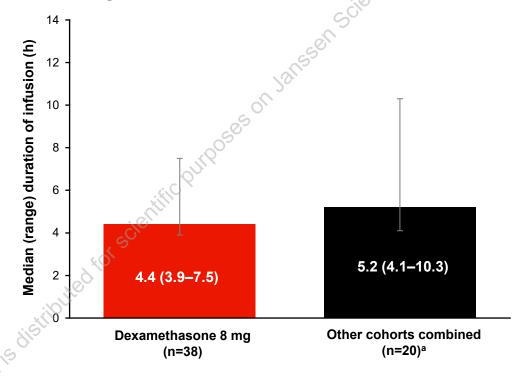
^e1 patient did not receive amivantamab infusion as scheduled on C1D1 per protocol and was excluded from this analysis. ^bAmong confirmed responders, except for PALOMA-3, which shows all responders. ^cCBR is defined as the percentage of patients with CR, PR, SD, or non-CR/non-PD (SKIPPirr) or the percentage of patients with CR, PR, or durable SD (≥11 weeks; CHRYSALIS-2 Cohort A). ^dNot protocol-specified. Calculated as the sum of CR, PR, and SD; all responders were included.
C, cycle; CBR, clinical benefit rate; CI, confidence interval; CR, complete response; D, day; IRR, infusion-related reaction; IV, intravenous; NE, not evaluable; ORR, objective response rate; PD, progressive disease; PR, partial response; SD, stable disease. 1. Shu CA, et al. Presented at the American Society of Clinical Oncology (ASCO) Annual Meeting; June 3–7, 2022; Chicago, IL, USA. 2. Leighl NB, et al. *J Clin Oncol*. Published online June 10, 2024. 3. Data on file.





Results: Duration of amivantamab infusion

- At C1D1, the median amivantamab infusion time was numerically shorter for the dexamethasone 8 mg cohort versus the other cohorts combined (4.4 h vs 5.2 h; **Figure 3**)
- By C1D15 and onward, the median duration of amivantamab infusion was approximately 2.3 h for all cohorts, which was
 consistent with the low IRR incidence after C1D1 and increased infusion rate over time

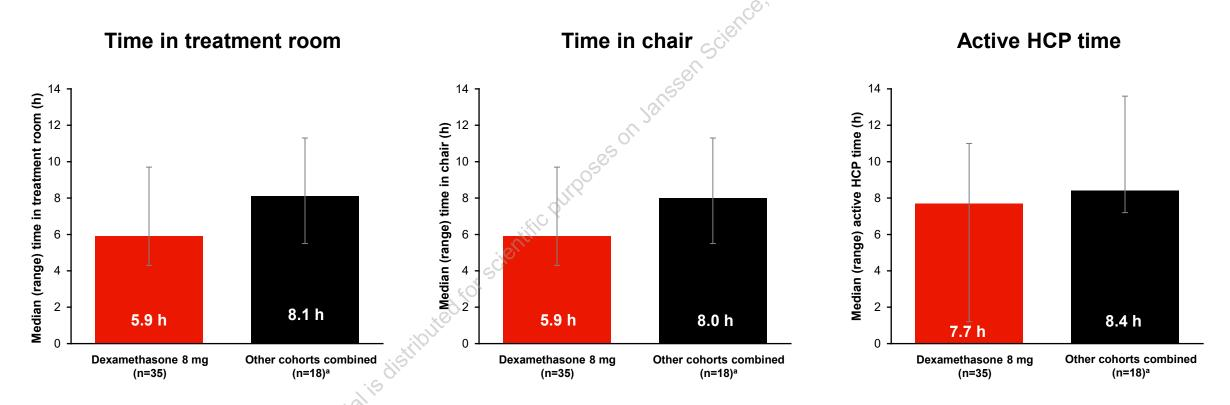






Results: Time and motion on C1D1

• On C1D1, patients receiving dexamethasone 8 mg spent a numerically shorter amount of time in the treatment room and infusion chair and required a numerically shorter amount of active HCP time vs the other cohorts combined (**Figure 4**)







Conclusions

- Prophylactic treatment with oral dexamethasone 8 mg BID resulted in reduced IRRs with IV amivantamab on C1D1 compared with historical data
 - Most IRRs occurred on C1D1, and the majority were grade 1–2
- No new safety signals were observed with the addition of dexamethasone 8 mg BID
 - Patients experienced low rates of prophylaxis-related AEs (7%)
- Prophylaxis with dexamethasone 8 mg BID led to a similar treatment response compared with historical IV data^{1,2}
- The duration of amivantamab infusion was numerically shorter with the dexamethasone 8 mg cohort compared with other cohorts, and patients also had a numerically shorter treatment room, chair, and active HCP time





Key takeaway

Q

Prophylaxis with oral dexamethasone 8 mg BID effectively reduces IV amivantamab-related IRRs, with a similar safety profile and no additional safety findings compared with historical IV data



Also at ESMO 2024



Second interim overall survival for amivantamab + chemotherapy vs chemotherapy in EGFR-mutated NSCLC

> Saturday, Sep 14 9:10-9:20am (LBA54; Popat)



Mechanisms of acquired resistance to first-line amivantamab + lazertinib in EGFR-mutant advanced NSCLC

Saturday, Sep 14 9:20-9:30am (LBA55; Besse)

Amivantamab + FOLFOX/FOLFIRI in



metastatic colorectal cancer Saturday, Sep 14 3:45-3:50pm

(513MO; Pietrantonio)





Acknowledgements

- Patients who participated in the study and their families and caregivers
- Physicians and nurses who cared for patients, and the staff members who supported this clinical trial
- Staff members at the study sites and involved in data collection/analyses
- Medical writing assistance was provided by Lumanity Communications Inc., and funded by Janssen Global Services, LLC

